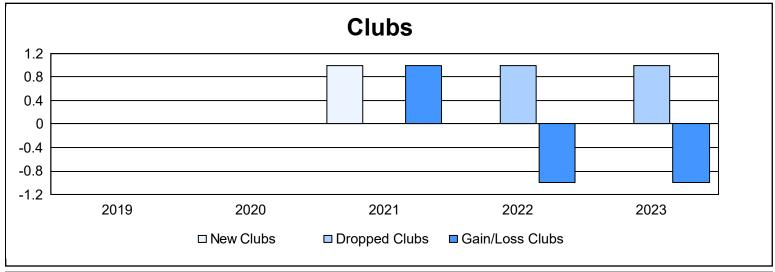
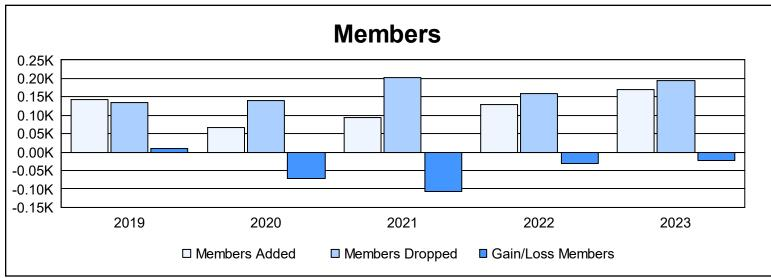
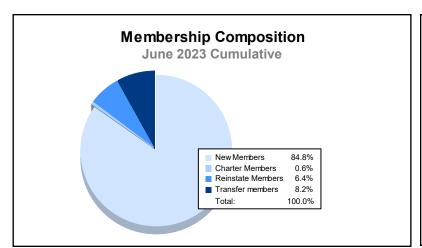
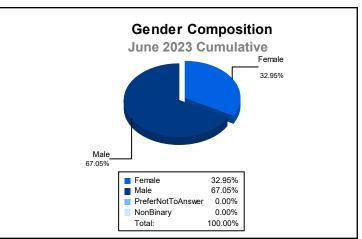
District 27 E1 As of June 2023 Cumulative

Year	New Clubs	Dropped Clubs	Gain/ Loss Clubs	New Members	Charter Members	Reinstate Members	Transfer Members	Total Member Added	Total Members Dropped	Gain/ Loss Members
2018-2019	0	0	0	134	0	8	2	144	134	10
2019-2020	0	0	0	59	0	4	5	68	141	-73
2020-2021	1	0	1	69	10	11	4	94	202	-108
2021-2022	0	1	-1	106	0	17	5	128	159	-31
2022-2023	0	1	-1	145	1	11	14	171	194	-23
Average	0	0	0	103	2	10	6	121	166	-45









MBR0065 Page 2 of 2 5/10/2024 0:27:06PM